# **Digital Biomarkers for Neurodegenerative Diseases through Smartphone-Based Remote Patient Monitoring**

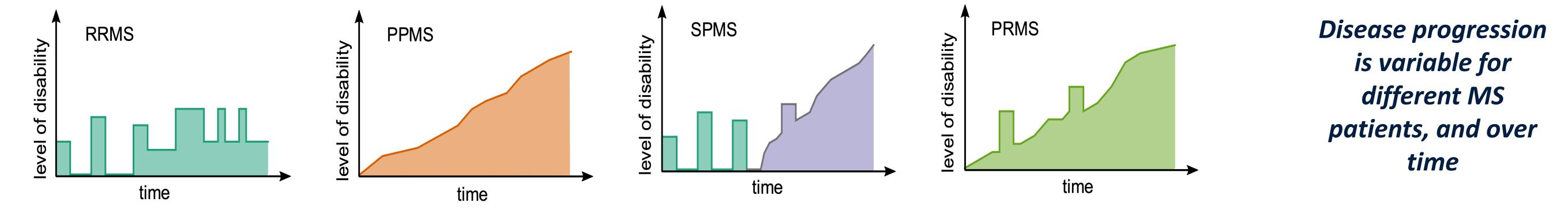
Andrew P. Creagh<sup>1</sup>, Maarten De Vos<sup>2</sup>, David A. Clifton<sup>1</sup>

<sup>1</sup> Institute of Biomedical Engineering, University of Oxford, UK; <sup>2</sup> Department of Electrical Engineering, KU Leuven, BE.

andrew.creagh@eng.ox.ac.uk

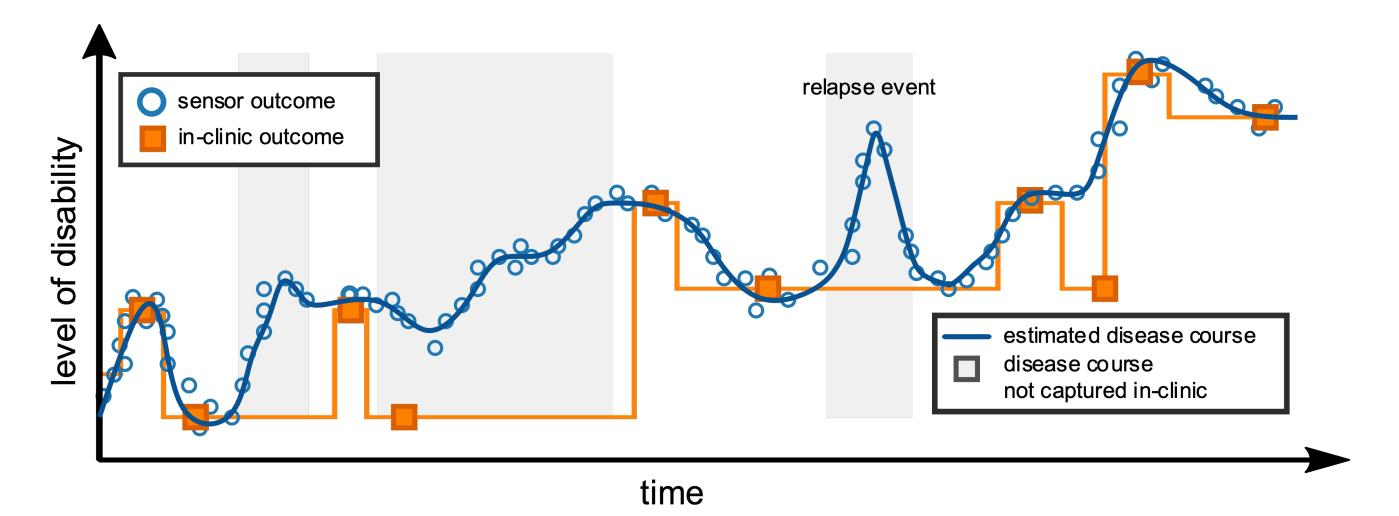
# Why is it so difficult to track multiple sclerosis disease progression?

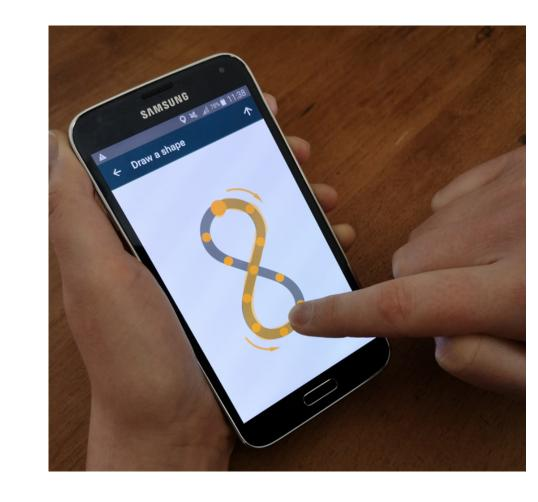
Neurodegenerative diseases, such as multiple sclerosis (MS), follow subtle and unpredictable disease courses. It is therefore notoriously difficult to quantify effective therapeutic interventions and disease management techniques. Patients might typically only visit a clinician 3 times a year, meaning that many disease-related changes can be missed.



## **Can smartphones remotely monitor patients at-home?**

For the first time, we have developed smartphone sensor-based measurements, recorded during daily walking or touch-screen drawing assessments, which can estimate disease symptoms when patients are at-home.



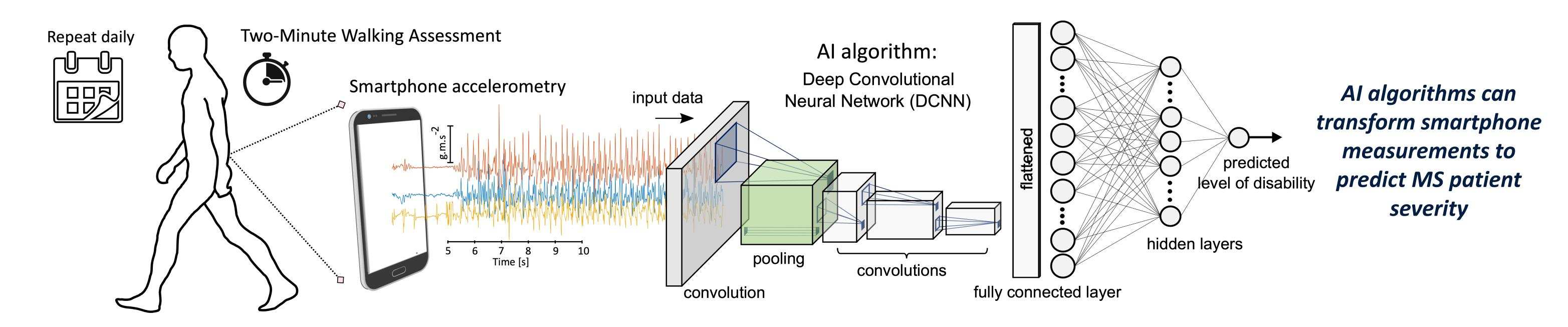


Smartphones can track patient symptoms between clinical visits

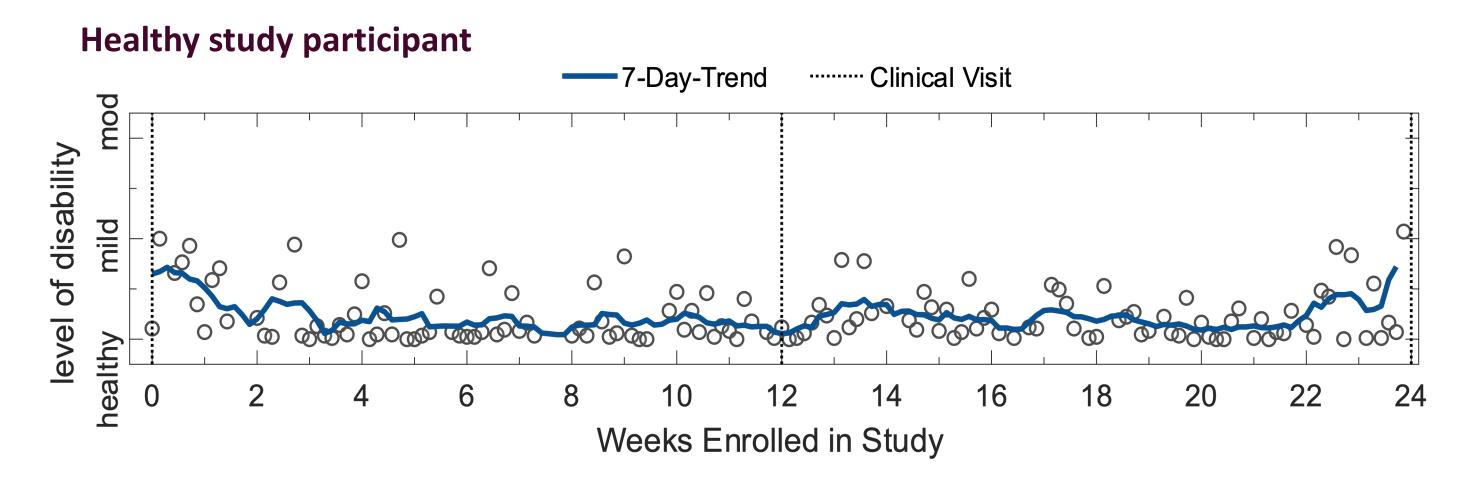
UNIVERSITY OF

OXFORD

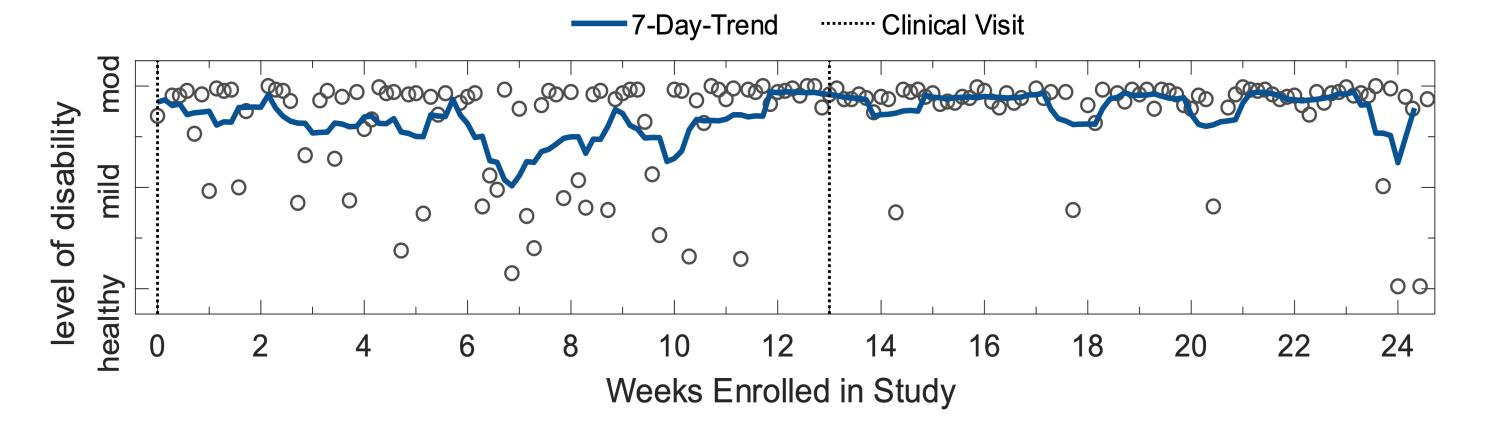
# **Could AI algorithms learn digital patterns of disease:** *digital biomarkers?*



#### Smartphone measurements can accurately predict daily MS symptom severity over 6 months



#### **Moderately disabled MS study participant**



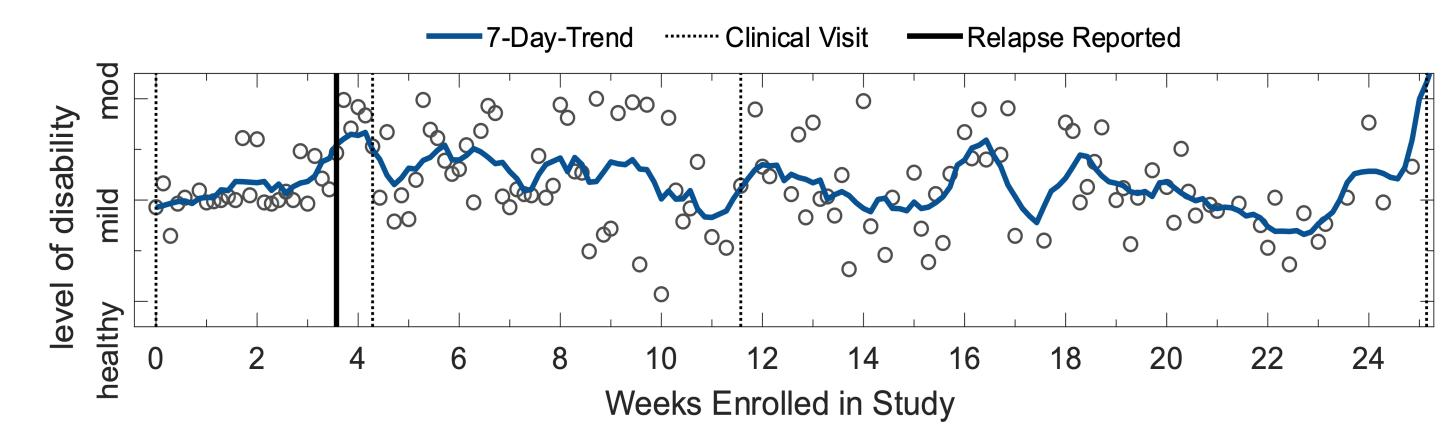
# Smartphone measurements predict level of MS disability over time

- State-of-the-art AI algorithms, such as Deep Convolutional Neural Networks, allow us to estimate a person's daily disease severity over time from smartphone sensor data collected at-home;
- Severity predictions accurately estimated participant's true level of disability over a 6 month period;
- Smartphones detected periods of symptom relapse occurring at-home, that would have previously been gone unseen by clinicians.

# Take-home message: The clinical utility of digital biomarkers

Digital biomarkers could greatly augment routine healthcare assessments for people with neurodegenerative diseases; to help remotely monitor and identify signs of degeneration before they occur, to learn how different patients respond to various treatments and to provide rapid, real-time care.

#### **Relapsing mildly disabled MS study participant**







### Acknowledgments

The authors would like to thank all staff and participants involved in capturing study data. This study was sponsored by F. Hoffmann-La Roche. A. P. Creagh is currently a postdoctoral researcher funded by GlaxoSmithKline.

### References

- [1] Lublin F. D. and Reingold S. C. (1996) "Defining the clinical course of multiple sclerosis: results of an international survey". In: Neurology 46.4, pp. 907–911.
- [2] Midaglia, L., et al., (2019) Adherence and Satisfaction of Smartphone-and Smartwatch-Based Remote Active Testing and Passive Monitoring in People With Multiple Sclerosis: Nonrandomized I nterventional Feasibility Study. Journal of medical Internet research. 21(8): p. e14863.
- [3] Creagh A. P, et al. (2020), "Smartphone-based remote assessment of upper extremity function for *multiple sclerosis using* the Draw a Shape Test". Physiol Meas. 41 054002
- [4] Creagh, A. P., et al. (2020). "Smartphone- and Smartwatch-Based Remote Characterisation of Ambulation in Multiple Sclerosis during the Two-Minute Walk Test". IEEE Journal of Biomedical and Health Informatics: 1-1.

[5] Goodfellow, I., Bengio Y., Courville A., (2016), *Deep learning*. Vol. 1, no. 2. Cambridge: MIT press.